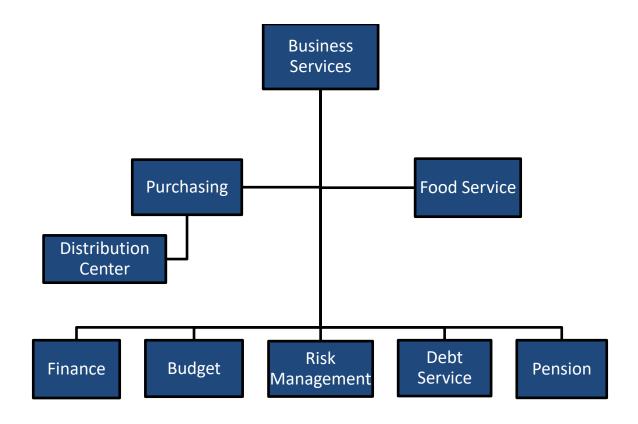
Business Services Summary

Business Service programs entail the day-to-day financial, budget, risk management, payroll, and purchasing operations to support the faculty and staff of the Board of Education.

"Better Business for the Betterment of Students"

Program Component Organization



	FY 2016 Actual	FY 2017 Actual		FY 2018 Actual	FY 2018 Budget	FY 2019 Budget	Change
Business Services	\$ 34,881,745	\$ 34,198,3	5	35,263,576	\$ 36,147,372	\$ 37,250,102	\$ 1,102,730
Fiscal Services	33,995,904	33,392,6	94	34,446,899	35,264,292	36,354,118	1,089,826
Purchasing	885,841	805,6	51	816,677	883,080	895,984	12,904

Summary Report

Business Services									
By Object Code	FY16 Actual	FY17 Actual	FY18 Actual	FY18 Budget	18-19 Change	FY19 Budget			
Salaries	\$2,174,484	\$2,276,422	\$2,340,046	\$2,401,473	\$112,704	\$2,514,177			
Contracted Services	\$84,956	\$168,322	\$131,945	\$115,276	(\$16,296)	\$98,980			
Supplies	\$17,745	\$15,976	\$17,452	\$24,834	(\$4,150)	\$20,684			
Other Charges	\$33,036,068	\$32,227,176	\$33,382,003	\$34,093,708	\$1,055,472	\$35,149,180			
Equipment	\$79,281	\$9,005	\$5,973	\$12,081	\$0	\$12,081			
Transfers	(\$510,789)	(\$498,556)	(\$613,844)	(\$500,000)	(\$45,000)	(\$545,000)			
Total:	\$34,881,745	\$34,198,345	\$35,263,576	\$36,147,372	\$1,102,730	\$37,250,102			

Budgeted Full Time Equivalent Positions										
	FY16	FY17	FY18	18-19	FY19					
Assistant Superintendent	1.0	1.0	1.0	0.0	1.0					
Assistant Supervisor	1.0	1.0	1.0	0.0	1.0					
Clerical 12 Month	12.0	11.0	11.0	0.0	11.0					
Director	2.0	2.0	2.0	0.0	2.0					
Specialist 12 Month	11.0	11.0	11.0	0.0	11.0					
Supervisor	2.0	2.0	2.0	0.0	2.0					
Warehouse Person	5.0	5.0	5.0	0.0	5.0					
	34.0	33.0	33.0	0.0	33.0					

By State Category	FY16 Actual	FY17 Actual	FY18 Actual	FY18 Budget	18-19 Change	FY19 Budget	FY19 FTE		
ADMINISTRATIVE SERVICES									
Contracted Services	\$84,956	\$168,322	\$131,945	\$115,276	\$(16,296)	\$98,980			
Equipment	\$79,281	\$9,005	\$5,973	\$12,081	\$0	\$12,081			
Other Charges	\$24,944	\$21,593	\$20,086	\$35,280	\$450	\$35,730			
Salaries	\$2,174,484	\$2,276,422	\$2,340,046	\$2,401,473	\$112,704	\$2,514,177			
Supplies	\$17,745	\$15,976	\$17,452	\$24,834	\$(4,150)	\$20,684			
Transfers	\$(510,789)	\$(498,556)	\$(613,844)	\$(500,000)	\$(45,000)	\$(545,000)			
TOTAL:	\$1,870,620	\$1,992,762	\$1,901,659	\$2,088,944	\$47,708	\$2,136,652	33.0		
		FIXE	D CHARGES						
Other Charges	\$32,502,707	\$31,680,540	\$32,819,705	\$33,516,215	\$1,037,292	\$34,553,507			
TOTAL:	\$32,502,707	\$31,680,540	\$32,819,705	\$33,516,215	\$1,037,292	\$34,553,507	0.0		
		CAPI	TAL OUTLAY						
Other Charges	\$508,418	\$525,043	\$542,212	\$542,213	\$17,730	\$559,943			
TOTAL:	\$508,418	\$525,043	\$542,212	\$542,213	\$17,730	\$559,943	0.0		
Grand Total:	\$34,881,745	\$34,198,345	\$35,263,576	\$36,147,372	\$1,102,730	\$37,250,102	33.0		

Fiscal Services

Program Overview

Fiscal Services encompasses the Office of the Assistant Superintendent and the Budget, Finance and Risk Management Departments.

The Office of the Assistant Superintendent is responsible for the overall management and guidance of Business Services and its employees. This office oversees the preparation and review of the quarterly financial reports and the Comprehensive Annual Financial Report. The Assistant Superintendent also oversees ancillary finance systems relating to meal funds, accounts receivable, school activity funds and participation fees. In addition, the Assistant Superintendent is a trustee in the MABE OPEB Investment Trust, a unique pooling arrangement for Maryland school districts, to reduce implementation and administrative costs by pooling monies designated for their OPEB liabilities.

The Budget Office is responsible for the compilation of data and records in the preparation of the annual budget. The office reviews and analyzes financial data and identifies trends in revenues and expenditures. The office works cooperatively with all departments to identify resource requirements to incorporate those needs into a budget that adequately provides for the entire systems' needs. The Budget Office is also responsible for the administration of the 403(b) and 457(b) deferred compensation plans and for Medical Assistance billing.

The Finance Office prepares all financial reports, manages all audits, performs accounting for all funds, manages grant accounting, receives and disburses payments, invests cash, oversees banking relations, and processes over 6,100 payments through the payroll system for regular, substitute and per diem employees each payday. Staff in the office facilitate the implementation of the financial, purchasing, and human resource integrated information management system and serve as the liaison to the software vendor.

Risk Management manages the various property and casualty insurance programs within the school system. The office administers and processes claims filed against HCPS. This includes Workers' Compensation, liability, property, and automobile liability. In addition, Risk Management focuses on preventing losses through training, historical loss analysis, hazard identification, risk assessment, risk avoidance and risk transfer. Providing a safe environment for students, staff, and system visitors is the purpose of risk management, which works closely with school administrators and central office staff to mitigate exposure to claims arising from accident or injury.

Board of Education Goals - FY 2019

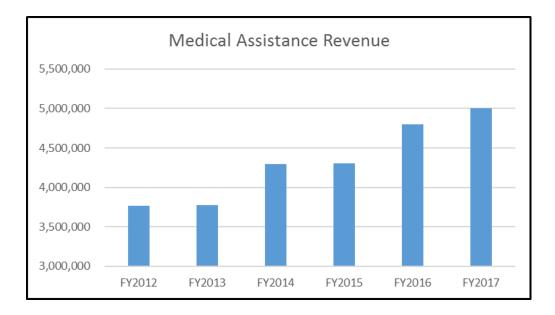
- Board Goal 1: Prepare every student for success in postsecondary education and career
- Board Goal 2: Engage families and the community to be partners in the education of our students
- Board Goal 3: Hire and support highly effective staff who are committed to building their own
 - professional capacity in order to increase student achievement
- Board Goal 4: Provide safe, secure, and healthy learning environments that are conducive to
 - effective teaching and learning, creativity and innovation

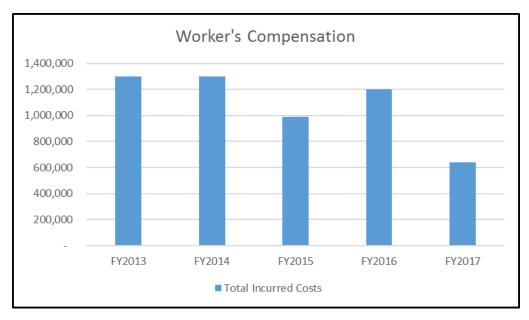
Departmental Objectives - FY 2019

- Increase Medical Assistance billing to \$5.25 million (Board Goal 4)
- Ensure financial policies and procedures are current and most appropriate for HCPS (Board Goal 4)
- Continue to receive national awards for the Budget and Comprehensive Annual Financial Report (Board Goal 4)
- Ensure adequate financial and budget systems (Board Goal 4)
- Obtain unqualified financial and Single-Audit opinions with no Management Letter findings/comments (Board Goal 4)
- Ensure all grant funds are spent efficiently and in totality (Board Goal 4)
- Provide professional opportunities for staff at all levels (Board Goal 3)
- Complete MABE Grant funding submission to obtain risk management and safety initiative funding (Board Goal 4)
- Achieve 100% compliance with all recommendations on the MABE School Safety Inspection program (Board Goal 4)
- Reduce the Workers' Compensation Experience Mod below the current 1.08 status (Board Goal 4)

Accomplishments – FY 2017

- Received national awards for the Budget and Comprehensive Annual Financial Report (Board Goal 4)
- Received unmodified Single Audit and financial audit opinions from SB & Company, LLC with no Management Letter findings/comments. The Single Audit verifies adherence to the Uniform Guidance for Federal Funds (Board Goal 4)
- With IT, implemented an online medical billing program and increased Medical Assistance revenues to over \$5.0 million (Board Goal 4)
- Awarded two MABE grants totaling \$70,000 providing kiln venting at multiple schools, fire alarm covers installed
 for special education areas, personal protective equipment for students in welding program, ship ladders
 installed on roofs of multiple schools, weather safety jackets for the bus garage, and OSHA 10-Hour for the
 Electrical Industry training for electrical workers (Board Goal 4)
- Achieved 100% compliance with all recommendations on the MABE School Safety Inspection program (Board Goal 4)
- Workers' Compensation total incurred costs for FY2017 currently holding at \$640,000 compared to \$1.2 million for FY2016, \$1.0 million for FY2015, \$1.3 million each for FY2014 and FY2013 (Board Goal 4)





FY 2019 Funding Adjustments

Wage and Benefits Adjustments of \$1,043,884:

- Proposed salary/wage adjustments of \$79,804
- Social security adjustments for all employees, \$873,839
- Workers' compensation adjustments for all employees, \$90,241

Base Budget Adjustments and Reductions of (\$362,111):

- Decrease in debt service interest on A. A. Roberty building lease, (\$17,730)
- Increase in debt service principal on A. A. Roberty building lease, \$17,730
- Decrease other contracted services, (\$37,000)
- Decrease office supplies, (\$3,000)
- Decrease other charges, (\$1,500)
- Decrease in liability insurance, (\$23,335)
- Increase in indirect cost recovery, (\$45,000)
- Increase in pension, \$1,389
- Increase bank fees, \$40,000
- Increase professional dues, \$1,500
- Decreases related to position reductions and realignments: social security, (\$197,783) and workers' compensation insurance, (\$97,382)

Cost of Doing Business Adjustments of \$408,053:

- Projected rate increase for liability insurance, \$51,956
- Projected pension increase, \$345,940
- Projected workers' compensation increase, \$6,256
- Projected increase in social security, \$3,901

The increase in expenditures from the fiscal 2018 budget for Business Services is \$1,089,826.

	Fiscal Services									
By Object Code										
		FY16 Actual	FY17 Actual	FY18 Actual	FY18 Budget	18-19 Change	FY19 Budget			
Salaries		\$1,337,414	\$1,508,110	\$1,569,116	\$1,566,761	\$79,804	\$1,646,565			
Contracted Services		\$58,496	\$144,043	\$96,152	\$90,720	\$3,000	\$93,720			
Supplies		\$11,063	\$9,927	\$11,866	\$14,874	(\$3,000)	\$11,874			
Other Charges		\$33,028,919	\$32,221,660	\$33,377,710	\$34,083,560	\$1,055,022	\$35,138,582			
Equipment		\$70,802	\$7,510	\$5,898	\$8,377	\$0	\$8,377			
Transfers		(\$510,789)	(\$498,556)	(\$613,844)	(\$500,000)	(\$45,000)	(\$545,000)			
	Total:	\$33,995,904	\$33,392,694	\$34,446,899	\$35,264,292	\$1,089,826	\$36,354,118			

Budgeted Full Time Equivalent Positions									
	FY16	FY17	FY18	18-19	FY19				
Assistant Superintendent	1.0	1.0	1.0	0.0	1.0				
Assistant Supervisor	1.0	1.0	1.0	0.0	1.0				
Clerical 12 Month	8.0	8.0	8.0	0.0	8.0				
Director	2.0	2.0	2.0	0.0	2.0				
Specialist 12 Month	6.0	6.0	6.0	0.0	6.0				
Supervisor	1.0	1.0	1.0	0.0	1.0				
Total:	19.0	19.0	19.0	0.0	19.0				

By State Category	FY16 Actual	FY17 Actual	FY18 Actual	FY18 Budget	18-19 Change	FY19 Budget
A	DMINISTRA	TIVE SERVI	CES			
	Sa	laries				
PROFESSIONAL Fiscal Services 101-XXX-022-015 51100 FTE: 5.0	\$521,024	\$606,694	\$629,478	\$622,333	\$28,032	\$650,365
2 CLERICAL Fiscal Services 101-XXX-022-015 51110 FTE: 8.0	\$353,857	\$375,662	\$401,290	\$399,804	\$29,967	\$429,771
3 MAINTENANCE/MECHANICS/TECHS Fiscal Services 101-XXX-022-015 51120 FTE: 6.0	\$453,852	\$511,101	\$529,870	\$533,139	\$21,624	\$554,763
TEMPORARY HELP Fiscal Services 101-XXX-022-015 51140 FTE: 0.0	\$0	\$853	\$2,831	\$2,450	\$0	\$2,450
5 CLERICAL - ADDT'L HRS Fiscal Services 101-XXX-022-015 51150 FTE: 0.0	\$8,681	\$13,800	\$5,647	\$9,035	\$181	\$9,216
Total Salaries	\$1,337,414	\$1,508,110	\$1,569,116	\$1,566,761	\$79,804	\$1,646,565
	Contrac	ted Services				
6 OTHER CONTRACTED SERVICES Fiscal Services 101-XXX-022-015 52170	\$34,220	\$44,377	\$3,300	\$37,000	\$(37,000)	\$0
7 BANK FEES Fiscal Services 101-XXX-022-015 52186	\$0	\$0	\$44,585	\$0	\$40,000	\$40,000

By State Category	FY16 Actual	FY17 Actual	FY18 Actual	FY18 Budget	18-19 Change	FY19 Budget
	ADMINISTRA	TIVE SERVI ed Services				
8 CONSULTANTS Fiscal Services 101-XXX-022-015 52205	\$20,629	\$70,000	\$18,600	\$24,000	\$0	\$24,000
9 EQUIPMENT MAINTENANCE CONTRACT Fiscal Services 101-XXX-022-015 52360	\$1,872	\$1,911	\$1,911	\$1,940	\$0	\$1,940
10 COPIER / MACHINE RENTAL Fiscal Services 101-XXX-022-015 52370	\$1,775	\$1,775	\$1,775	\$1,800	\$0	\$1,800
11 SOFTWARE MAINTENANCE Fiscal Services 101-XXX-022-015 52380	\$0	\$25,980	\$25,980	\$25,980	\$0	\$25,980
Total Contracted Services	\$58,496	\$144,043	\$96,152	\$90,720	\$3,000	\$93,720
	Su	pplies			-	
12 OFFICE Fiscal Services 101-XXX-022-015 53440	\$10,451	\$9,327	\$11,110	\$13,474	\$(3,000)	\$10,474
PRINTING Fiscal Services 101-XXX-022-015 53445	\$585	\$524	\$633	\$1,000	\$0	\$1,000
POSTAGE/COURIER SERVICE Fiscal Services 101-XXX-022-015 53450	\$27	\$29	\$32	\$100	\$0	\$100
15 BOOKS, SUBS, PERIODICALS Fiscal Services 101-XXX-022-015 53475	\$0	\$48	\$91	\$300	\$0	\$300
Total Supplies	\$11,063	\$9,927	\$11,866	\$14,874	\$(3,000)	\$11,874
		Charges				
16 OTHER CHARGES Fiscal Services 101-XXX-022-015 54170	\$997	\$875	\$725	\$1,500	\$(1,500)	\$0
17 MILEAGE, PARKING, TOLLS Fiscal Services 101-XXX-022-015 54720	\$1,628	\$2,016	\$2,165	\$3,000	\$0	\$3,000
18 PROFESSIONAL DUES Fiscal Services 101-XXX-022-015 54730	\$2,863	\$4,725	\$3,816	\$6,152	\$1,500	\$7,652
19 INSTITUTES, CONFERENCES, MTGS. Fiscal Services 101-XXX-022-015 54750	\$12,306	\$8,462	\$9,086	\$14,480	\$0	\$14,480
Total Other Charges	\$17,794	\$16,077	\$15,793	\$25,132	\$0	\$25,132
	Equ	ipment				

By State Category	FY16 Actual	FY17 Actual	FY18 Actual	FY18 Budget	18-19 Change	FY19 Budget
	ADMINISTRA Equ	ATIVE SERVI	CES			
20 SOFTWARE Fiscal Services 101-XXX-022-015 55460	\$58,341	\$0	\$225	\$500	\$0	\$500
21 COMPUTERS/BUSINESS EQUIPMENT Fiscal Services 101-XXX-022-015 55805	\$12,460	\$6,410	\$4,820	\$7,377	\$0	\$7,377
22 OFFICE FURNITURE/EQUIPMENT Fiscal Services 101-XXX-022-015 55810	\$0	\$1,100	\$854	\$500	\$0	\$500
Total Equipment	\$70,802	\$7,510	\$5,898	\$8,377	\$0	\$8,377
	Tra	ansfers				
INDIRECT COST RECOVERY Fiscal Services 101-XXX-022-015 89000	\$(510,789)	\$(498,556)	\$(613,844)	\$(500,000)	\$(45,000)	\$(545,000)
Total Transfers	\$(510,789)	\$(498,556)	\$(613,844)	\$(500,000)	\$(45,000)	\$(545,000)
Total ADMINISTRATIVE SERVICES	\$984,779	\$1,187,111	\$1,084,982	\$1,205,864	\$34,804	\$1,240,668
		CHARGES r Charges				
24 LIABILITY INSURANCE Fixed Charges, Fiscal Services 112-XXX-990-992 54655	\$698,066	\$708,082	\$774,771	\$771,429	\$28,621	\$800,050
25 RETIREMENT Fixed Charges, Fiscal Services 112-XXX-990-992 54665	\$11,198,130	\$10,172,990	\$10,985,459	\$10,928,762	\$347,329	\$11,276,091
26 SOCIAL SECURITY Fixed Charges, Fiscal Services 112-XXX-990-992 54675	\$18,306,040	\$18,459,348	\$18,634,214	\$19,380,527	\$679,957	\$20,060,484
WORKER'S COMPENSATION Fixed Charges, Fiscal Services 112-XXX-990-992 54685	\$1,985,067	\$2,041,341	\$2,143,651	\$2,153,887	\$(885)	\$2,153,002
28 DEBT SERVICE - INTEREST Fixed Charges, Fiscal Services 112-XXX-990-992 54901	\$315,404	\$298,779	\$281,610	\$281,610	\$(17,730)	\$263,880
Total Other Charges	\$32,502,707	\$31,680,540	\$32,819,705	\$33,516,215	\$1,037,292	\$34,553,507
Total FIXED CHARGES	\$32,502,707 CAPIT	\$31,680,540 AL OUTLAY	\$32,819,705	\$33,516,215	\$1,037,292	\$34,553,507
	Othe	r Charges				
29 DEBT SERVICE - PRINCIPAL Principal Admin Bldg Lease 115-XXX-038-990 54900	\$508,418	\$525,043	\$542,212	\$542,213	\$17,730	\$559,943
Total Other Charges	\$508,418	\$525,043	\$542,212	\$542,213	\$17,730	\$559,943
Total CAPITAL OUTLAY	\$508,418	\$525,043	\$542,212	\$542,213	\$17,730	\$559,943
Report Total:	\$33,995,904	\$33,392,694	\$34,446,899	\$35,264,292	\$1,089,826	\$36,354,118

Purchasing

Program Overview

The Purchasing Department consists of the Purchasing Office, the Distribution Center and Procurement Card Administration. This is a centralized procurement operation that transacts the acquisition of supplies and equipment, acquisition of services for the district, logistical support for items maintained in inventory and distribution throughout the district, as well as the operational administration of the P-Card program.

The mission of the Purchasing Department of Harford County Public Schools is to provide professional value-added strategic sourcing procurement and material management services, using effective, innovative processes that result in continuous customer satisfaction, while maintaining public trust with the assurance that each dollar expended will be used in the most efficient manner. The Purchasing Department is committed to improving processes to simplify the procurement process for our users.

The Distribution Center receives, ships, and stores materials for the school system as well as food items for the Food & Nutrition department. It also provides courier delivery service to all locations within the district.

The HCPS Visa credit card program (P-Card) is administered in the Purchasing Office. It provides a more efficient and cost effective method for routine purchases and payments by reducing paperwork, streamlining the purchasing cycle and expediting the receipt of goods ordered.

Purchasing Department commitment to our customers Service.....Savings.....Satisfaction

Board of Education Goals - FY 2019

- Board Goal 1: Prepare every student for success in postsecondary education and career
- Board Goal 2: Engage families and the community to be partners in the education of our students
- Board Goal 3: Hire and support highly effective staff who are committed to building their own
 - professional capacity in order to increase student achievement
- Board Goal 4: Provide safe, secure, and healthy learning environments that are conducive to
 effective teaching and learning, creativity and innovation

Departmental Objectives – FY 2019

- Reduce the processing time for requests by automating the requisitioning process (Board Goal 4)
- Increase the productivity of the staff in the purchasing department (Board Goal 3)
- Create user-friendly enhancements to the current P-card Program (Board Goal 4)

Accomplishments – FY 2017

- Automated the purchase order process for purchase orders greater than \$25,000 (Board Goal 4)
- Increased the availability of suppliers on the shopping platform (Board Goal 4)
- Provided professional development opportunities for the Purchasing Assistants (Board Goal 3)

FY 2019 Funding Adjustments

Wage and Benefits Adjustments of \$32,900:

Proposed salary/wage adjustments of \$32,900

Base Budget Adjustments and Reductions of (\$19,996):

- Reduction to other contracted services, (\$19,996)
- Reduction to other supplies, (\$3,000)
- Reduction to printing supplies, (\$450)
- Reduction to mileage, parking, tolls, (\$550)
- Increase to equipment repairs, \$700
- Increase to uniforms expense, \$2,300
- Increase to institutes, conferences, meetings. \$1,000

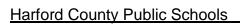
The increase in expenditures from the fiscal 2018 budget for Purchasing is \$12,904.

	Purchasing									
By Object Code										
	FY16 Actual	FY17 Actual	FY18 Actual	FY18 Budget	18-19 Change	FY19 Budget				
Salaries	\$837,070	\$768,311	\$770,930	\$834,712	\$32,900	\$867,612				
Contracted Services	\$26,460	\$24,279	\$35,793	\$24,556	(\$19,296)	\$5,260				
Supplies	\$6,681	\$6,049	\$5,586	\$9,960	(\$1,150)	\$8,810				
Other Charges	\$7,150	\$5,516	\$4,293	\$10,148	\$450	\$10,598				
Equipment	\$8,480	\$1,495	\$75	\$3,704	\$0	\$3,704				
	otal: \$885,841	\$805,651	\$816,677	\$883,080	\$12,904	\$895,984				

Budgeted Full Time Equivalent Positions									
		FY16	FY17	FY18	18-19	FY19			
Clerical 12 Month		4.0	3.0	3.0	0.0	3.0			
Specialist 12 Month		5.0	5.0	5.0	0.0	5.0			
Supervisor		1.0	1.0	1.0	0.0	1.0			
Warehouse Person		5.0	5.0	5.0	0.0	5.0			
	Total:	15.0	14.0	14.0	0.0	14.0			

By State Category	FY16 Actual	FY17 Actual	FY18 Actual	FY18 Budget	18-19 Change	FY19 Budget
	ADMINISTRA		CES			
	Sa	laries			-	
PROFESSIONAL Purchasing 101-XXX-022-020 51100 FTE: 1.0	\$98,837	\$79,661	\$96,890	\$99,054	\$1,730	\$100,784
2 CLERICAL Purchasing 101-XXX-022-020 51110 FTE: 3.0	\$147,601	\$113,791	\$112,661	\$122,446	\$6,739	\$129,185
3 MAINTENANCE/MECHANICS/TECHS Purchasing 101-XXX-022-020 51120 FTE: 10.0	\$590,225	\$574,859	\$561,379	\$613,212	\$24,431	\$637,643
TEMPORARY HELP Purchasing 101-XXX-022-020 51140 FTE: 0.0	\$406	\$0	\$0	\$0	\$0	\$0
Total Salaries	\$837,070	\$768,311	\$770,930	\$834,712	\$32,900	\$867,612
	Contract	ed Services				
5 OTHER CONTRACTED SERVICES Purchasing 101-XXX-022-020 52170	\$18,882	\$19,970	\$28,490	\$19,996	\$(19,996)	\$0
6 REPAIRS-EQUIPMENT Purchasing 101-XXX-022-020 52315	\$5,868	\$2,599	\$5,593	\$2,800	\$700	\$3,500
7 COPIER / MACHINE RENTAL Purchasing 101-XXX-022-020 52370	\$1,710	\$1,710	\$1,710	\$1,760	\$0	\$1,760
Total Contracted Services	\$26,460	\$24,279	\$35,793	\$24,556	\$(19,296)	\$5,260
	Suj	pplies				

By State Category	FY16 Actual	FY17 Actual	FY18 Actual	FY18 Budget	18-19 Change	FY19 Budget
ADMINISTRATIVE SERVICES						
8 OTHER SUPPLIES Purchasing 101-XXX-022-020 53170	\$1,861	\$1,200	\$296	\$3,000	\$(3,000)	\$0
9 OFFICE Purchasing 101-XXX-022-020 53440	\$4,391	\$4,467	\$3,351	\$5,900	\$0	\$5,900
10 PRINTING Purchasing 101-XXX-022-020 53445	\$10	\$274	\$965	\$900	\$(450)	\$450
POSTAGE/COURIER SERVICE Purchasing 101-XXX-022-020 53450	\$0	\$108	\$0	\$50	\$0	\$50
BOOKS, SUBS, PERIODICALS Purchasing 101-XXX-022-020 53475	\$420	\$0	\$207	\$110	\$0	\$110
UNIFORMS-STAFF Purchasing 101-XXX-022-020 53535	\$0	\$0	\$766	\$0	\$2,300	\$2,300
Total Supplies	\$6,681	\$6,049	\$5,586	\$9,960	\$(1,150)	\$8,810
	Other	^r Charges			ı	
MILEAGE, PARKING, TOLLS Purchasing 101-XXX-022-020 54720	\$2,435	\$1,053	\$570	\$3,400	\$(550)	\$2,850
PROFESSIONAL DUES Purchasing 101-XXX-022-020 54730	\$774	\$600	\$129	\$1,448	\$0	\$1,448
16 INSTITUTES, CONFERENCES, MTGS. Purchasing 101-XXX-022-020 54750	\$3,940	\$3,863	\$3,594	\$5,300	\$1,000	\$6,300
Total Other Charges	\$7,150	\$5,516	\$4,293	\$10,148	\$450	\$10,598
	Equ	ipment				
OTHER EQUIPMENT Purchasing 101-XXX-022-020 55170	\$5,767	\$0	\$0	\$2,500	\$0	\$2,500
18 COMPUTERS/BUSINESS EQUIPMENT Purchasing 101-XXX-022-020 55805	\$2,713	\$1,495	\$75	\$1,204	\$0	\$1,204
Total Equipment	\$8,480	\$1,495	\$75	\$3,704	\$0	\$3,704
Total ADMINISTRATIVE SERVICES	\$885,841	\$805,651	\$816,677	\$883,080	\$12,904	\$895,984
Report Total:	\$885,841	\$805,651	\$816,677	\$883,080	\$12,904	\$895,984



Fiscal 2019 Budget

Page left blank intentionally.